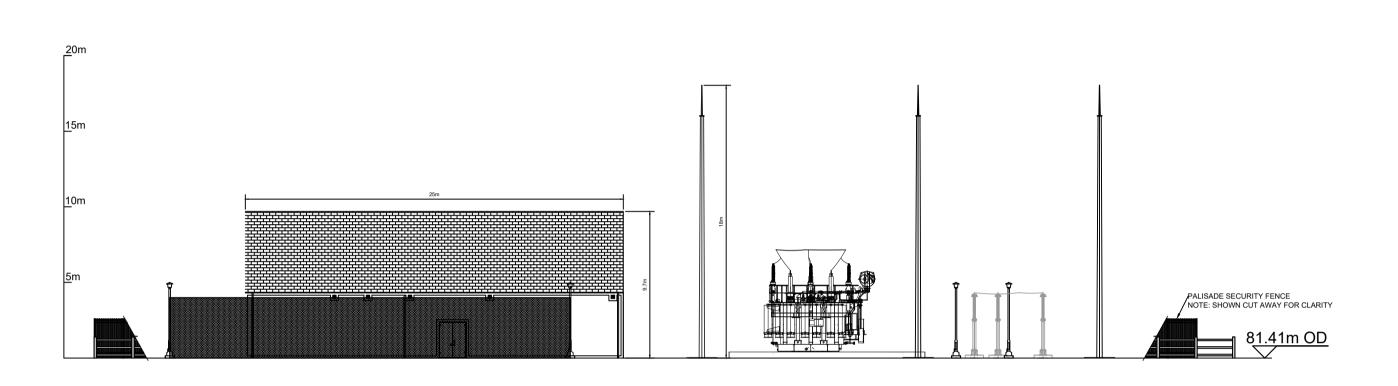
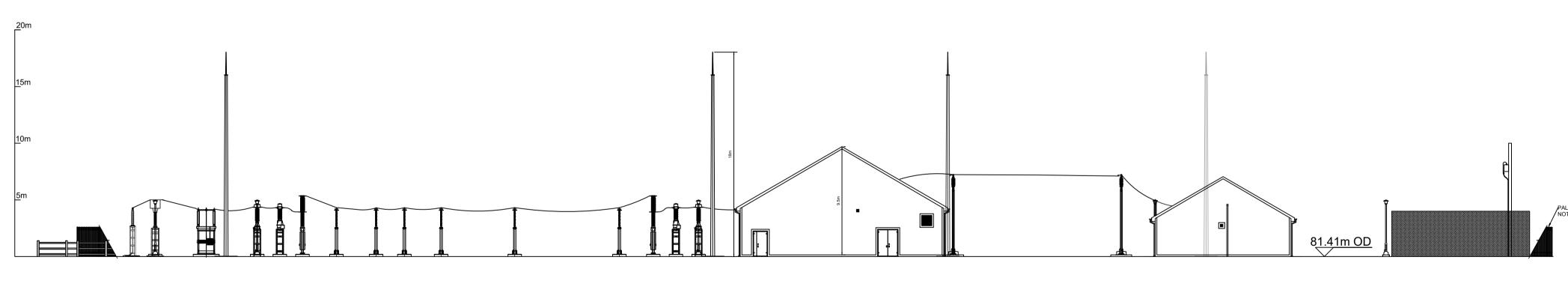


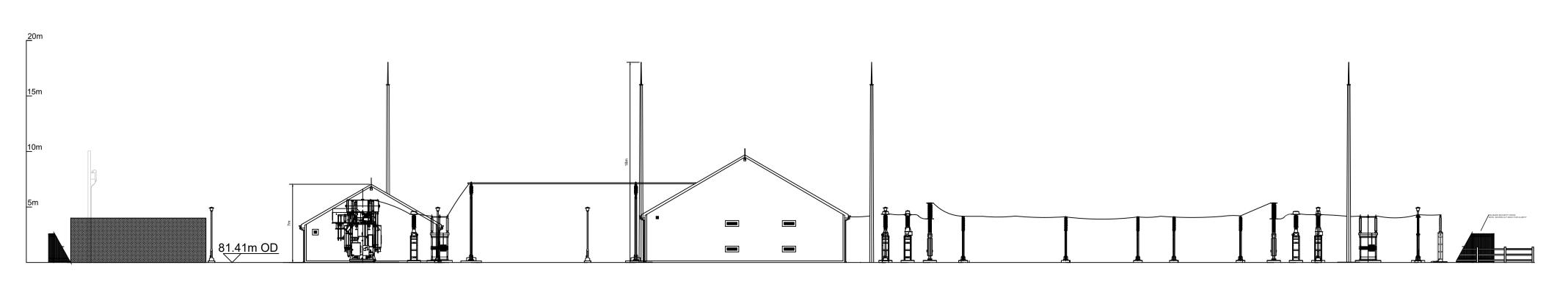
ELEVATION A - A



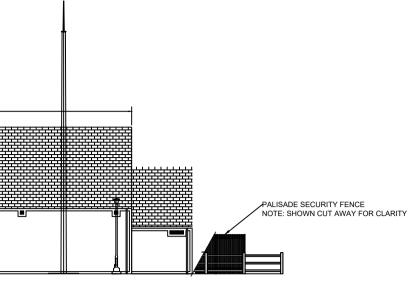
ELEVATION B - B



ELEVATION C - C



ELEVATION D - D



NOTES:

- 1. ALL DIMENSIONS NOTED ARE IN METRES
- 2. DRAWING IS FOR PLANNING PURPOSES ONLY
- 3. POSITION AND QUANTITIES OF LIGHTNING MASTS & LAMP POSTS ARE INDICATIVE AND SUBJECT TO CHANGE DURING DETAILED DESIGN PHASE
- POSITION OF 110 kV AIS EQUIPMENT IS SUBJECT TO CHANGE DURING DETAILED DESIGN PHASE
- 5. RURAL SUPPLY POSITION INDICATIVE. FINAL POSITIONING TO BE AGREED WITH ESB NETWORKS.
- 6. USE OF LINE TRAPS FOR OVERHEAD LINE CONNECTION IS TO BE CONFIRMED BY SYSTEM OPERATOR.

LEGEND:

ID	DESCRIPTION
BBPI	BUSBAR POST INSULATOR
BW	BORED WELL
СВ	CIRCUIT BREAKER
сс	CABLE CHAIR
CCTV	CLOSED CIRCUIT TELEVISION
СТ	CURRENT TRANSFORMER
CT/VT	COMBINED CURRENT & VOLTAGE TRANSFORMER
DA	BUSBAR DISCONNECTOR
DB	BUSBAR DISCONNECTOR
DE	EARTH SWITCH
DEM	TRANSFORMER EARTH SWITCH
DG	DIESEL GENERATOR
DL	LINE DISCONNECTOR
DT	TRANSFORMER DISCONNECTOR
FHT	FOUL HOLDING TANK
нот	HOUSE TRANSFORMER
IFK	INTERFACE KIOSK
LM	LIGHTNING MAST
LP	LAMP POST
LT	LAMP TRAP
NER	NETURAL EARTHING RESISTOR
NER CSE	NER CABLE SEALING END
OLG	OVERHEAD LINE GANTRY
PI	POST INSULATOR
RS	RURAL SUPPLY
SA	SURGE ARRESTER
ТР	TELECOMMUNICATIONS POLE
VT	VOLTAGE TRANSFORMER

<u>NOTES:</u>

- 1. DRAWINGS FOR PLANNING PURPOSES ONLY.
- 2. FIGURED DIMENSIONS ONLY TO BE TAKEN
- FROM THIS DRAWING.3. GRID REFERENCES TO IRISH NATIONAL GRID.
- 4. ALL LEVELS SHOWN RELATE TO ORDNANCE SURVEY DATUM AT MALIN HEAD

A	22.03.23	PLANNING ISSUE	EB	MN
Rev	Date	Description	Ву	Chkd.

Bord na Móna

Project:

Title:

Client:

OWENINNY WIND FARM PHASE 3

PROPOSED TSO & IPP SUBSTATION - ELEVATIONS

- Scale @ A1:1:250Prepared by:
E. BeggsChecked:
M. NolanDate:
February 23Project Director:B. GallagherDrawing Status:Planning
- TOBLE CONSULTING ENGINEERS Block 10-4, Blanchardstown Corporate Park, Dublin 15, Ireland. tel: +353-(0)1-8030406 fax:+353-(0)1-8030409 e-mail: dublin@tobin.ie
- tel. +353-(0)1-8030406

 fax:+353-(0)1-8030409

 e-mail: dublin@tobin.ie

 www.tobin.ie

 TOBIN Consulting Engineers will not be liable for any use of this document for any purpose other than that for which it was originally prepared and provided. Except where specifically and explicitly agreed in writing by TOBIN Consulting or transmitted in any form and this document shall not be relied upon by any third party for any purpose.

 Drawing No.:
 108889-2016

PALISADE SECURITY FENCE NOTE: SHOWN CUT AWAY FOR CLARITY